A product of eSignal, an ICE Data Services company

Version	Date
eSignal 12.16	April 2021

eSignal 12.16 introduces several new features and enhancements for active traders and investors. Below is a summary of the new features, enhancements and important bug fixes. For more detailed information about any of these features please visit the <u>eSignal KnowledgeBase</u> (kb.esignal.com).

New Features and major enhancements

The following list highlights new features and major enhancements introduced in eSignal 12.16

Alerts

 Added option to Synchronize Alerts Starting with 12.16, Price, Interval and Time Alerts can be synchronized using FileShare.

Aa Appearance		Synchronization (restart required)	
Pages and Files		FileShare will be used for synchronization	
Connection		Select All	
S Timezone & Clock		Alerts (Price Alerts, Interval Alerts, Time Alerts)	
88 Formatting		Bar Edits	
🗹 E-mail		Function Library (from Vinteractive Data\FunctionLibrary)	
Pre-Market Settings		My Formulas (from \Interactive Data\Formulas\My Formulas)	
Print Settings		Sounds (from \Interactive Data\Sounds)	
us Symbol Extensions		Workspaces and Pages (from \Interactive Data\eSignal\Pages)	
Q Quote Ticker			
Quote Bar	M		
Screenshot			
Notifications			
Social Integration			
Synchronization			
Options Analytix Integration	-		
🔏 Trading			
Trading Default Connections			
Market Screener Plus			
💁 Local Data Storage		*Note: only the *.page, *.pg, *.efs, *.efslib, *.ews, *.txt, *.jpg, *.jpeg, *.png, *.gif, *.pdf, *.epg, *.backup, *.ems,	
Global Data Window		Note: only the "page, "pg, "tels, "telsing, "tews, "txt, "jpg, "peg, "prig, "gir," pdi, "tepg, "packup, "terns, *.esff, *.wav, *.json, *.csv files in the selected folders will be synchronized while the application is running	
		OK Can	_

The synchronization process - which has also been enhanced overall for better performance - occurs twice in each application session. Once at the beginning prior to launching the application's mainframe - thereby ensuring that all the items and in particular all the alerts are updated and ready to be triggered right from the start - and once at the end of the session to make sure that all the items are saved for subsequent synchronizations between computers.

Note that all other types of alerts (such as those related to studies, drawings, etc) are saved as part of Pages and are therefore already being synchronized when selecting the Workspaces and Pages option.

eSignal Release Notes A product of eSignal, an ICE Data Services company

Page 2 of 7

Version	Date
eSignal 12.16	April 2021

• Added option to directly add Alerts to Studies and Drawings

Users can now add an Alert to a Study or a Drawing directly from the context menus of these objects.



• Added Most Recently Used fields to Alert Condition dropdown box The Alert Condition dropdown box will now display the last four selected fields at the top of the list.

Price Alerts (3)	ES #F	- @
Interval Alerts		
Study Alerts	△ Alert Condition	
Drawing Alerts	52w High	
Expression Alerts	52w High	\$
Conditional Alerts	Settlement	
Field Alerts	Average Volume	tion Time
News Alerts	Last 11:59	00 PM 🗘 04/07/2021 👻
Time Alerts	52w High	
	⊿ ≰ 52w Low	
	Ask Ask	
	Ask Change	
	Ask Change, %	
	Message:	
	-	
	%SYM %INST %PROPS. Fired value: %VALUE at %TIME	
	Show Label on Chart and Market Profile:	
		Accept Cancel

- Alert settings are now saved between sessions The most recently selected Alert settings - such as the Condition, Action, etc. - will now persist between application sessions.
- Alerts are now sorted dynamically In the Manage Alerts dialog sorting now occurs dynamically as the values of the sorted field are updated in real time.

A product of eSignal, an ICE Data Services company

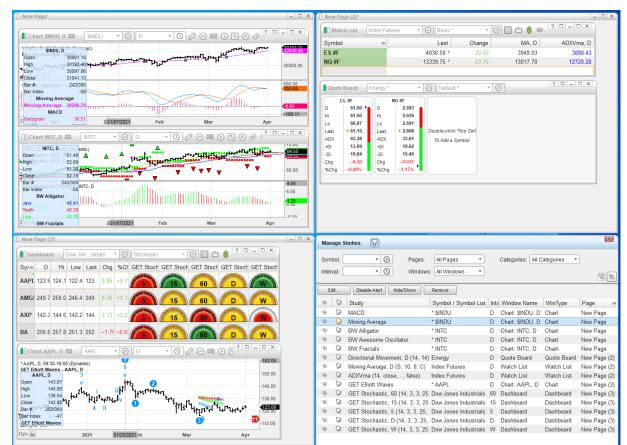
Version	Date
eSignal 12.16	April 2021

Shell

Manage Studies

In 12.16 we have centralized the management of all studies – regardless of which window or page they are running in - into a single global dialog called Manage Studies which is available under the Tools menu.

The following screenshot illustrates how the Manage Studies dialog (bottom right) is displaying all the studies running in multiple different types of windows located in three separate pages.



Studies can be filtered using the Filter Properties panel and sorted using any one of the available columns.

From this dialog users can select any one or more of the studies and enable or disable their alerts, set them to show or hide in their respective windows or remove them from the windows in which they are running.

Double clicking on any one study will navigate the user to the page in which the study is running, select the window and open the corresponding Properties dialog.

Together with the global Manage Alerts introduced in 12.11 and the global Manage Drawings introduced in 12.15 this enhancement now offers exceptional flexibility in the use of the application.

A product of eSignal, an ICE Data Services company		
Version		Date
eSignal 12.16		April 2021
Replaced Global Window Hide T With this change users can now sh	ow or hide – using a toolbar	al Window Show/Hide Titlebar
Customize Keyboard		? 🗙
title	All	•
Global.Window.Show/Hide Titlebar		
Global.Windows.Auto-Hide Title Bars		
Global.Windows.Hide All Title Bars		
Global.Windows.Show All Title Bars		
Add Shortcut Key:		+
	Open Order Designer Edit Favor	rites Restore Close
Track Price cursor functionality.		Ibar button or hotkey – the Track Time and
Customize Keyboard		? ×
track	All	
Chart.Cursor.Track Price		
Chart.Cursor.Track Time		
Add Shortcut Key:		+
	Open Order Designer Edit Favo	rites Restore Close
 Revised the Tools menu Given the various new tools that ha menu so as to offer a more logical 	and task-centric layout.	w releases we have revised the Tools
	X Tools	
	Symbol Search Ctrl+F	
	Composite Symbol Manager	
	Alerts Log	
	Manage Alerts	
	Manage Studies	
	Manage Drawing Tools	
	Default Drawing Tools	
	Capture Page Image	
	Screenshot Window	
	EFS Update	
	Formula Output	
	Data Simulator	
	Tick Replay	
	WAP Calculator	
	Notifications Log	

FileShare

A product of eSignal, an ICE Data Services company

Version	Date
eSignal 12.16	April 2021

Option Chain

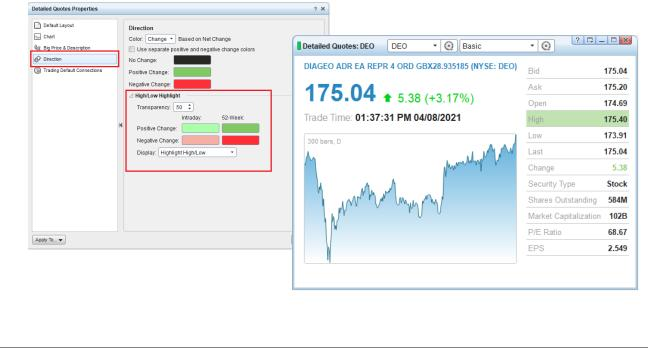
• Added Expiration Dates in the filter

The Options Chain filter now displays all the Expirations grouped by Month and Date. Additionally it indicates the type of option (Weekly, etc) for that date.

Option Chain: AAPL	AAPL	• @	V); 5/7/2021	I (W) 🔻 🛛 Ba	sic		• 0	7 00				? [3 - 0 🔀
Symbol	Last	Change		21	Â	*	Strike	Symbol	Last	Change	Bid	Ask	Vol*
O:AAPL 21D160.00D16	0.01	0.00	4	9/2021 (W)	Ļ	4 4	APR21 160.00	O:AAPL 21P160.00D16	37.03	0.18	29.75	29.90	0 ^
O:AAPL 21D165.00D16	0.01	0.00	☑ 4/	16/2021	=	1 4	APR21 165.00	O:AAPL 21P165.00D16	39.70	-4.20	34.75	34.90	0
O:AAPL 21D170.00D16	0.01	0.00	4 /	23/2021 (W)	I	6 /	APR21 170.00	O:AAPL 21P170.00D16	44.75	0.89	39.75	39.90	0
O:AAPL 21D175.00D16	0.01	0.00	✓ 4/	30/2021 (W)		5 4	APR21 175.00	O:AAPL 21P175.00D16	54.39	-0.70	44.80	44.90	0
O:AAPL 21D180.00D16	0.01	0.00	⊿ 🔳 MAY2	21		3 4	APR21 180.00	O:AAPL 21P180.00D16	56.69	-2.65	49.80	49.90	0
O:AAPL 21D185.00D16	0.01	0.00	☑ 5/	7/2021 (W)		0 4	APR21 185.00	O:AAPL 21P185.00D16	63.81	0.58	54.80	54.90	0
O:AAPL 21D190.00D16	0.01	0.00	5/	14/2021 (W)		0	APR21 190.00	O:AAPL 21P190.00D16	68.25	-1.95	59.75	59.90	0
O:AAPL 21D195.00D16	0.01	0.00	5	21/2021		0	APR21 195.00	O:AAPL 21P195.00D16	69.00	-6.15	64.75	64.90	0
O:AAPL 21D200.00D16	0.01	0.00		28/2021 (W)		0	APR21 200.00	O:AAPL 21P200.00D16	79.65	-1.70	69.70	69.95	0
O:AAPL 21D210.00D16	0.01	0.00		0.01		2	APR21 210.00	O:AAPL 21P210.00D16	86.40	-3.60	79.80	79.90	0
O:AAPL 21D225.00D16	0.01	0.00		0.01		1 4	APR21 225.00	O:AAPL 21P225.00D16	105.15	1.10	94.70	94.90	0
O:AAPL 21D250.00D16	0.01	0.00		0.01		0	APR21 250.00	O:AAPL 21P250.00D16	130.30	5.80	119.70	119.90	0 =
O:AAPL 21D60.00D30			70.10	70.30		0	APR21 60.00	O:AAPL 21P60.00D30	0.02	0.00		0.01	0
O:AAPL 21D65.00D30			65.10	65.30		0	APR21 65.00	O:AAPL 21P65.00D30	0.03	0.00		0.02	0
O:AAPL 21D70.00D30	51.70	2.65	60.15	60.30		0	APR21 70.00	O:AAPL 21P70.00D30	0.02	-0.01		0.02	0
O:AAPL 21D75.00D30	45.20	-3.40	55.15	55.30		0	APR21 75.00	O:AAPL 21P75.00D30	0.03	0.02	0.01	0.03	12
O:AAPL 21D80.00D30	49.54	2.19	50.15	50.30		2	APR21 80.00	O:AAPL 21P80.00D30	0.03	0.00	0.01	0.04	11
O:AAPL 21D85.00D30	38.25	0.18	45.15	45.35		0	APR21 85.00	O:AAPL 21P85.00D30	0.03	-0.01	0.02	0.04	97
O:AAPL 21D90.00D30	39.80	2.05	40.15	40.35	2	7	APR21 90.00	O:AAPL 21P90.00D30	0.05	0.00	0.04	0.06	223
O:AAPL 21D95.00D30	25.30	-1.37	35.20	35.35		0	APR21 95.00	O:AAPL 21P95.00D30	0.08	-0.01	0.07	0.09	25
O:AAPL 21D100.00D30	30.45	2.70	30.25	30.45	4	6 4	APR21 100.00	O:AAPL 21P100.00D30	0.11	-0.02	0.11	0.12	88
O:AAPL 21D105.00D30	21.46	-0.09	25.30	25.50		0	APR21 105.00	O:AAPL 21P105.00D30	0.18	-0.03	0.16	0.18	72
O:AAPL 21D106.00D30	21.39	1.69	24.30	24.50		0	APR21 106.00	O:AAPL 21P106.00D30	0.18	-0.04	0.17	0.19	23
O'AAPL 21D107 00D30	16 27	-0 28	23.30	23.50		0	APR21 107.00	O'AAPL 21P107 00D30	0 20	-0.06	0 19	0 20	34 *

Detailed Quotes

• Added High/Low Highlight In 12.16 we have added the High/Low Highlight options to the Direction settings.



Version	Date
eSignal 12.16	April 2021

Logs

Added Notifications Log

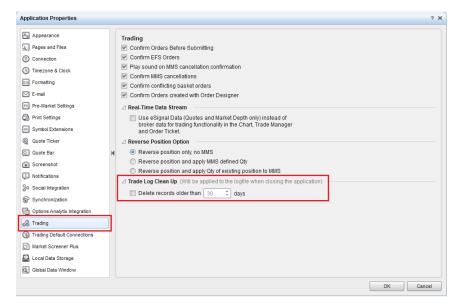
In 12.16 we have added a new log called Notifications Log which is available in the Tools menu.

Notifications Log	007		×
Time	Subject	Message	
06.04.2021 20:22:44	Trade	eSignal Paper Trading disconnected	
06.04.2021 20:20:50	Trade	Position closed: Account='DEMO', Symbol='ES #F'	
06.04.2021 20:20:11	Trade	Position opened: Account='DEMO', Symbol='ES #F', Market Position='Long', Quantity='1', Average Price='4067.75'	
06.04.2021 20:19:28	EFS Error	C:\Users\ \Documents\Interactive Data\Formulas\Add-On Studies\Arps Crown Jewels\Arps Universal Swing Tool.efs Open Formula Output	t

This log replicates within a single dialog all of the individual Pop-up notifications that occur during a session thus allowing for an easy review of these notifications. The Notifications Log can be filtered by Time Range or Text and is fully searchable. The log is cleared at the end of each session. Note that Alert notifications are not replicated here as they have their own log.

• Enhanced Trade Log

In 12.16 we have optimized the overall performance of the Trade Log. Furthermore, we have added a new option in Application Properties->Trading that allows to clean out events older than a user-defined number of days.



A product of eSignal, an ICE Data Services company

Version	Date
eSignal 12.16	April 2021

Miscellanea

• Replaced functionality for QLink with ICE XL In 12.16 we have replaced the functionality that allows copying the contents of a Watch List or Dashboard to Qlink with the same functionality for ICE XL.

Watch List Dov	/ Jonstrials 🔹 🛞 Basic*			? 🖓 🗕 🗆 🐹									
Symbol	Last	High	Low	Change									
UNH	364.89	366.91	363.11										
GS	331.14	331.49	322.97	Open In	•								
HD	314.43	315.25	310.59	Open In Options Analytix	•								
BA	254.95	254.95	249.31	Add Alert		A	2		XV	$f_x = 0 $	EQuote("U	NH"."Svm	hol")
AMGN	246.88	249.48	245.98	New Order			-				Equoter 0	, oy	, ,
MSFT	253.25	254.14	252.00				А	В	с	D	E	F	
CAT	230.48	231.05	227.17	Cancel Orders	+	_		D				F	
MCD	230.25	232.80	229.20	Close Positions	+	1	Symbol	Last	High	Low	Change		
HON	219.86	219.96	216.64	Close and Cancel	+	2	UNH	364.89	366.91	363.11	-0.75		
v	220.70	222.82	218.11										
CRM	224.45	225.71	222.45	Insert Row	Ctrl+I	3	_						
MMM	195.72	196.66	194.03	Delete Row		4							
DIS	187.32	188.05	185.63	Insert Group / Comment									
JNJ	162.97	164.11	162.85	Cut Copy	Paste								
TRV	150.36	151.12	149.53	Copy to ICE XL									
JPM	155.12	155.50	152.31	Clear	Del								

Other Enhancements and Fixes

- Updated Options Analytix.
- Updated Gain Futures plugin to new API.
- Updated Rithmic plugin to new API.
- Enhanced the overall performance and security of FileShare.
- Added an option In Application Properties to show or hide (when disabled) notifications about low physical memory. Note that the option is enabled by default.
- Fixed an issue in the Chart with the Unchanged color setting whereby it was not applied to the Price Scale label.
- Other minor enhancements and fixes.